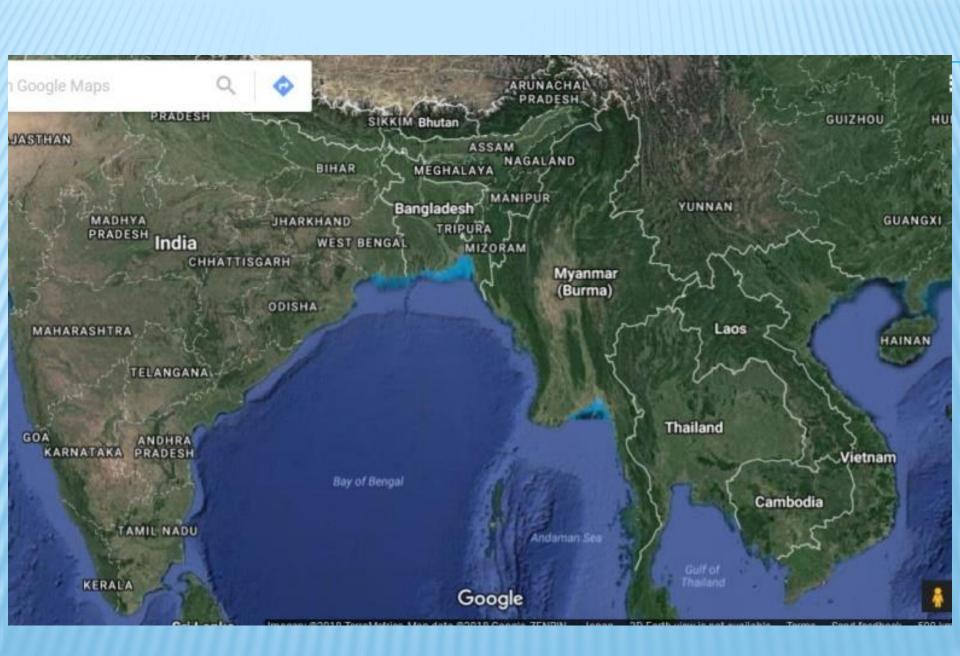
Securities industries in Myanmar

KYI KYI KHIN SWE
DIRECTOR
SECURITIES AND EXCHANGE COMMISSION,
MYANMAR

OUT LINE

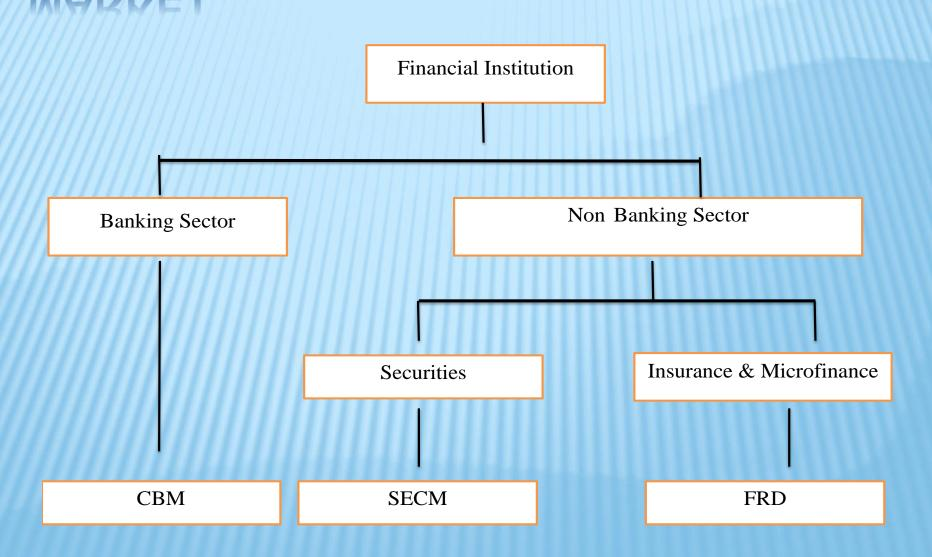
- Regulatory body of Financial Market
- Myanmar's capital market development
- Securities and Exchange Commission of Myanmar (SECM)
- Current Situation
- Challenges of Myanmar Capital Market



UNION OF MYANMAR

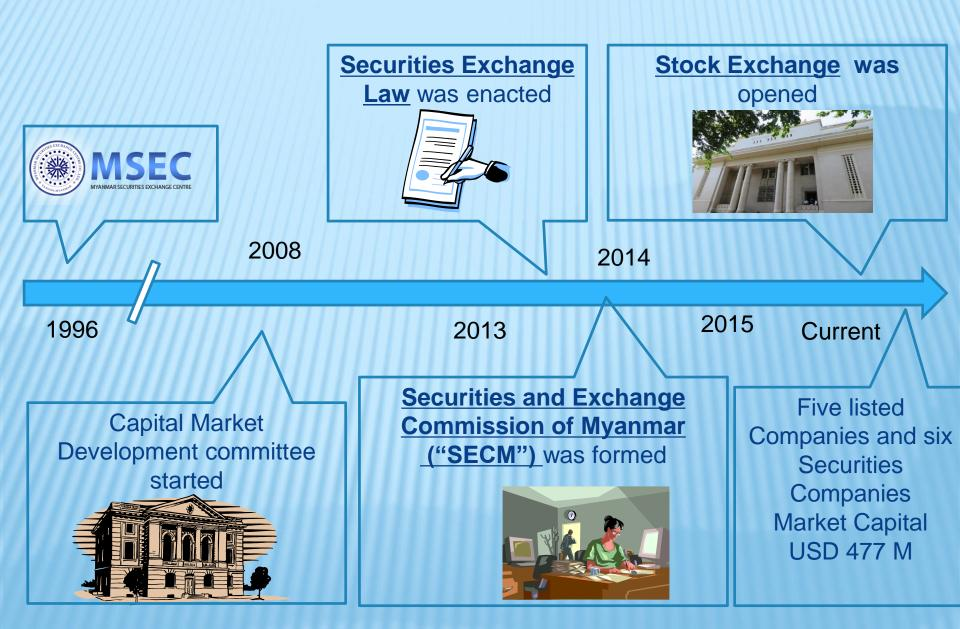


REGULATORY BODY OF FINANCIAL MARKET



Myanmar's capital market development

- stock market has been being prepared for long time



Myanmar capital market development

- History of stock exchanges in Asia

Mongolian Stock Exchange (1991)

Taiwan Stock Exchange (1961)

Hanoi Stock Exchange (2005)

Lao Securities
Exchange (2010)

Bombay Stock
Exchange (1875) India

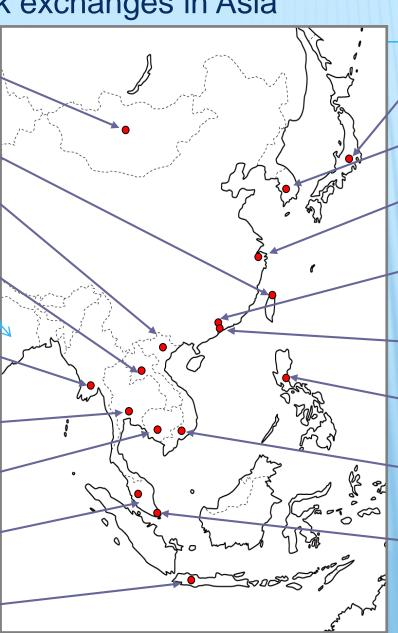
Yangon Stock Exchange (2015E)

Stock Exchange of Thailand (1974)

Cambodia Securities Exchange (2011)

Bursa Malaysia (1964)

Indonesia Stock Exchange (1977)



Tokyo Stock Exchange (1878)

Korea Exchange (1956)

Shanghai Stock Exchange (1990)

Shenzhen Stock Exchange (1990)

Hong Kong Exchanges and Clearing (1947)

Philippine Stock Exchange (1927)

Ho Chi Minh Stock Exchange (2000)

Singapore Exchange (1973)

Securities and Exchange Commission of Myanmar (SECM)

Organization

- Organization under the Union Government
- Consist of Chairman and members

Powers and Functions

- Issue notifications, orders, directives and procedures
- Supervise and investigate securities companies, stock exchange, public companies and other related organizations
- Grant, revoke or suspend licenses or permits
- Give public companies approve to issue new shares to general public (public offering)
- Give administrative orders or penalties against violation of SEL

CURRENT SITUATION

- Five Listed Companies are Listed
- Six Securities Companies
- 34,000 investors
- Market Capitalization USD 450 Million
- Allow online trading and started in 26th January
- Increase matching time in 30th March 2018

 SECM awarded Securities Business Licenses to (6) Securities Cos. dated on March 13, 2016.





















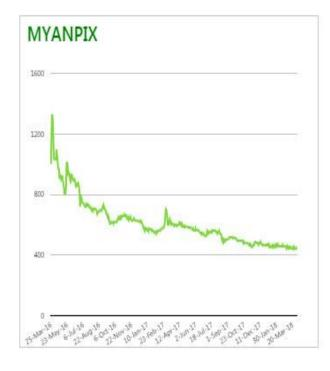


Listing date	25 th March, 2016	20 th May, 2016	26 th August, 2016	20 th Jan 2017	26 th Jan 2018
Established date	3 rd July, 1992	3 rd May, 2013	30 th October, 1991	5 th March, 1992	21 st August 2007
Outstanding shares	25,825,076	38,929,150	10,400,986	2,472,053	12,212,906
Market capitalization	MMK 387.42 Bil	MMK 150.61 Bil	MMK 96.73 Bil	MMK 76.63 Bil	MMK 36.638 Bil

Market Overview

As of 1:00 pm, 2nd Apr. 2018

MYANPIX	436.59	
	▼ 10.25	
Total Volume (shares)	10,600	
Total Value (MMK)	63 mil	
Listed Company	5	
Market Cap. (MMK)	581,970 mil	



Name	Code	Price	Change
FMI	00001	11,500	▼ 500
MTSH	00002	2,800	▼ 50
MCB.	00003	7,100	▲0
FPB	00004	26,000	▼ 1,000
TMH 00005		3,100	▲ 300

Index chart



CHALLENGES OF MYANMAR CAPITAL MARKET

- Ensuring of the Market Soundness
 - Market Supervision and Surveillance
 - Financial Literacy for various level
 - Structural Reform in Regulatory and Supervisory System of Securities Industries for the effective and efficient capital market

CHALLENGES OF MYANMAR CAPITAL MARKET

- Vitalizing active capital market
 - Up lifting of the quality of issuers (Public Companies)
 - Coordination with the IFC and OECD for Corporate Governance
 - Free advisory services or consultation for potential listed Companies
 - Preparing for foreign participation
 - Introduction of Corporate Bonds
 - Preparing for secondary bond market

THANK YOU