SOLACTIVE German Index Engineering

Sustainable Investment Dialogue

hosted by the

Financial Services Agency, Government of Japan

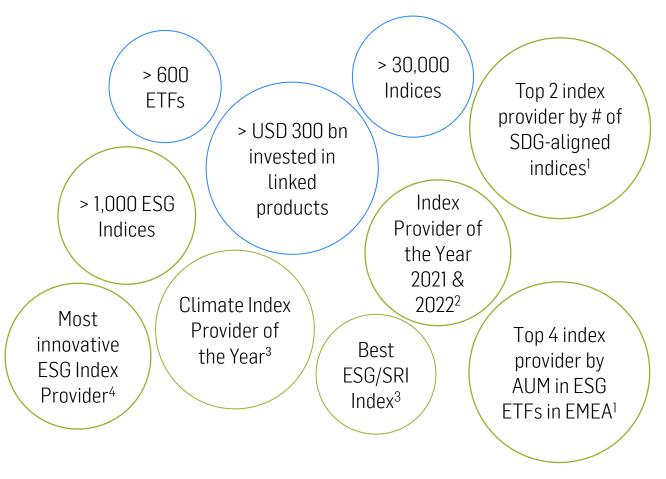
ABOUT SOLACTIVE



Key Facts

- > Solactive is a Germany-based index provider operating globally and growing at a fast pace
- > Since 2007, we have been developing tailor-made and multiasset class index solutions for ETFs and other index-linked investment products at competitive prices
- Currently present in Frankfurt, Dresden, Berlin, Amsterdam, Toronto and Hong Kong to provide a 24/6 coverage. Our ambition is to continue expanding our footprint in order to better serve our clients around the world





¹ TrackInsight Global ETF Survey 2021; 2 ETF Stream Awards 2021 and 2022; 3 Environmental Finance Sustainable Investment Award 2022, 4 ESG Investing Awards 2023.





Today's attendees



Michael Nuske
Director
Team Head, Institutional Sales
Solactive APAC Ltd., Hong Kong



Florian Mueller
Vice President
Strategic Initiatives
Solactive AG, Frankfurt

Senior Leadership



Steffen Scheuble CEO



Jennifer Steding
Director
Head of Strategic Initiatives
Solactive AG, Frankfurt

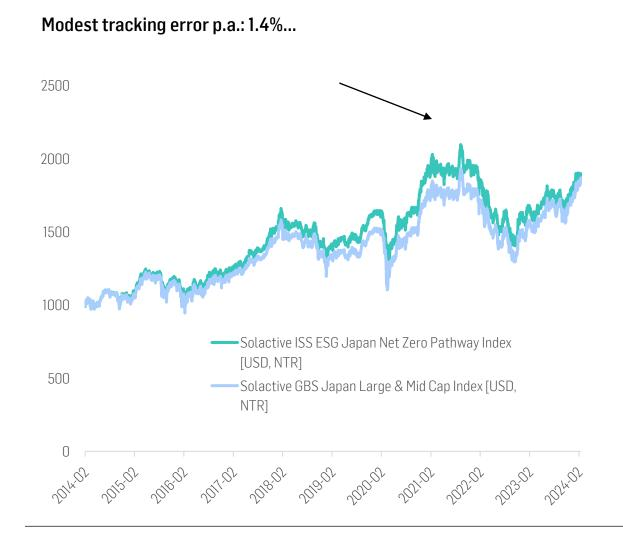


CLASSIFYING TRANSITION INDICES: THE TWO MAIN TYPES

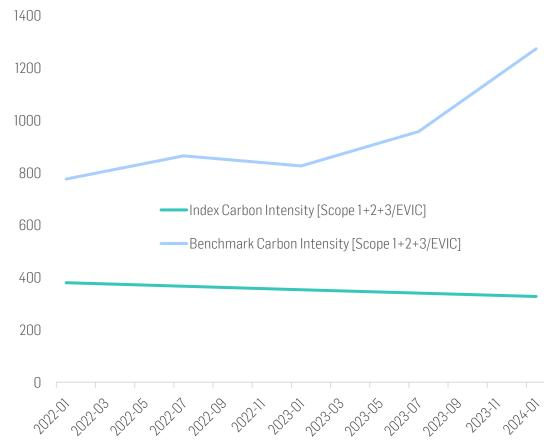
	"Whole Economy" Transition Indices	Thematic Transition Indices
Key Features	 Diversified region + sector exposure Exclusion Policy Transition Feature(s) 	 Narrow thematic focus; potentially concentrated portfolios Exclusion Policy dependent on regulatory regime/client preference
Asset Classes	• Equity + Fixed Income	Equity, Fixed Income limited to Green Bonds
Transition Elements	 Decarbonisation (over time and/or vs. benchmark) Green Revenues/CAPEX Science-based targets Disclosure quality 	Transition element represented by theme, e.g. hydrogen, solar
Performance	 Usually tracking-error constrained vs. parent index. Thus, risk/return profile = benchmark-like 	Not aligned to benchmark
Audience	Europe: heavily tilted towards institutional investors	Retail + institutional investors
Examples	 Solactive L&G Low Carbon Transition Japan GBP Index Solactive ISS ESG Developed Markets Paris-Aligned Benchmark Solactive ISS ESG Japan Net Zero Pathway Index 	 Solactive Hydrogen ESG Index Solactive Electric Vehicle Charging Infrastructure Index PR Solactive Japan Green J-REIT Index



EXAMPLE: SOLACTIVE ISS ESG JAPAN NET ZERO PATHWAY INDEX



...with 7% annual reduction in carbon intensity and increase in green revenues, Science-based Targets and good climate disclosure standards





DISCLAIMER

All information contained in this document is as of Q1 2024

The information in this document does not constitute tax, legal or investment advice and is not intended as a recommendation for buying or selling securities. This document does not constitute a prospectus and is not intended to provide the sole basis for any evaluation of any transactions or securities mentioned herein. The only legal basis for the purchase of products is the respective prospectus, available from the respective issuer. The information and opinions contained in this document have been obtained from public sources believed to be reliable, but no representation or warranty, express or implied, is made that such information is accurate or complete and it should not be relied upon as such. Information and opinions contained in this document are published for the assistance of recipients, but are not to be relied upon as authoritative or taken in substitution for the exercise of judgement by any recipient. Solactive AG and all other companies mentioned in this document are not responsible for the consequences of reliance upon any opinion or statement contained herein or for any omission.

© Solactive AG, 2024. All rights reserved.